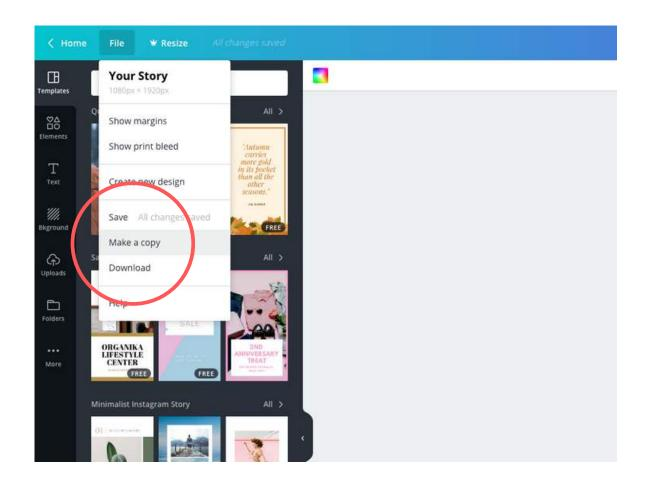
Download Instructions FOR YOUR EBOOK TEMPLATE



Ebook Templates

IMPORTANT

You must make a copy of the file before making changes to it. Changes made to the original file will be lost!



PLEASE MAKE SURE TO COPY THE DESIGN OVER TO YOUR ACCOUNT OR YOUR WORK WILL NOT SAVE!

Ebook Templates

ACCESS THE TEMPLATES HERE

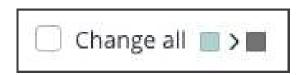
https://www.canva.com/design/DAFIMhISqX4/E5sktMFML39IFnfHWSJ_bg/edit?utm_content=DAFIMhISqX4&utm_campaign=designshare&utm_medium=link2&utm_source=sharebutton



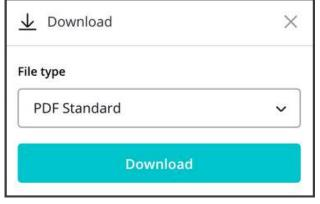
Ebook Templates

HOW TO USE YOUR TEMPLATES:


- 1. Open your file using the link above.
- 2. MAKE A COPY OF THE FILE (see page 2).
- 3. Upload your own images to your Canva account.
- 4. Drag your photos into each page of the template to replace the existing photo.
- 5. Select any shapes and select a new color. Look for this checkbox to change all colors with one click!



6. Once you've edited the pages, download your Ebook template as a PDF.



7. Be sure to tag @graceandvine and share your beautiful Ebook!



Thank you so much for purchasing from the branding template shop!

If you have any issues please email me at hello@graceandvinestudios.com

When sharing these templates on Instagram, tag
@graceandvine so I can share your stories!